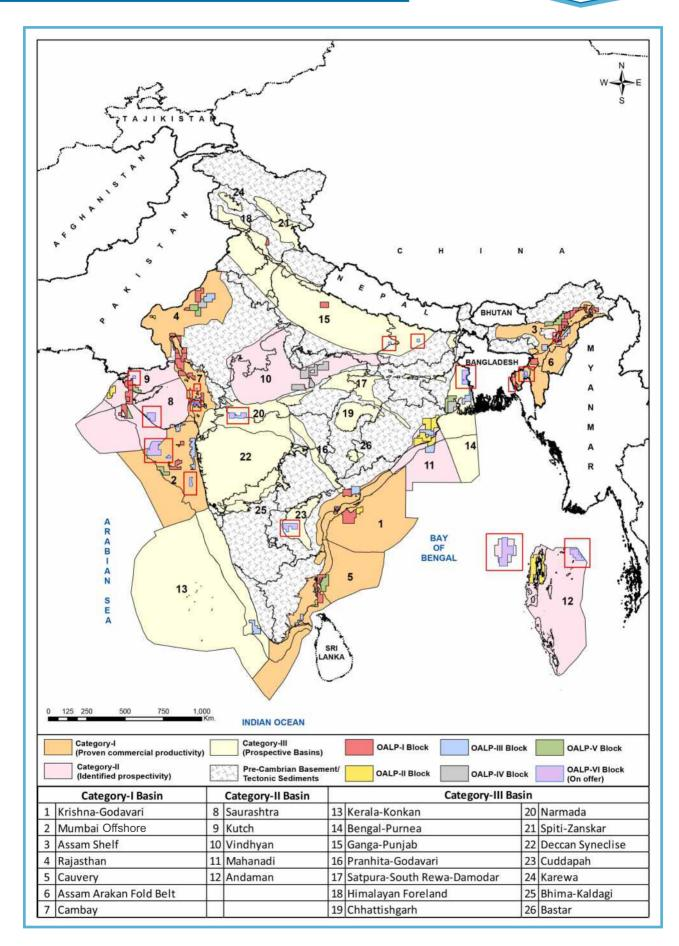


Spread of blocks under Bid Round (I-VI *)

Total Acreage:

1,91,926* sq. km.



Journey of Past Bid Rounds



105 Blocks Awarded under 5 Bid Rounds &21 Blocks on offer under Bid Round-VI

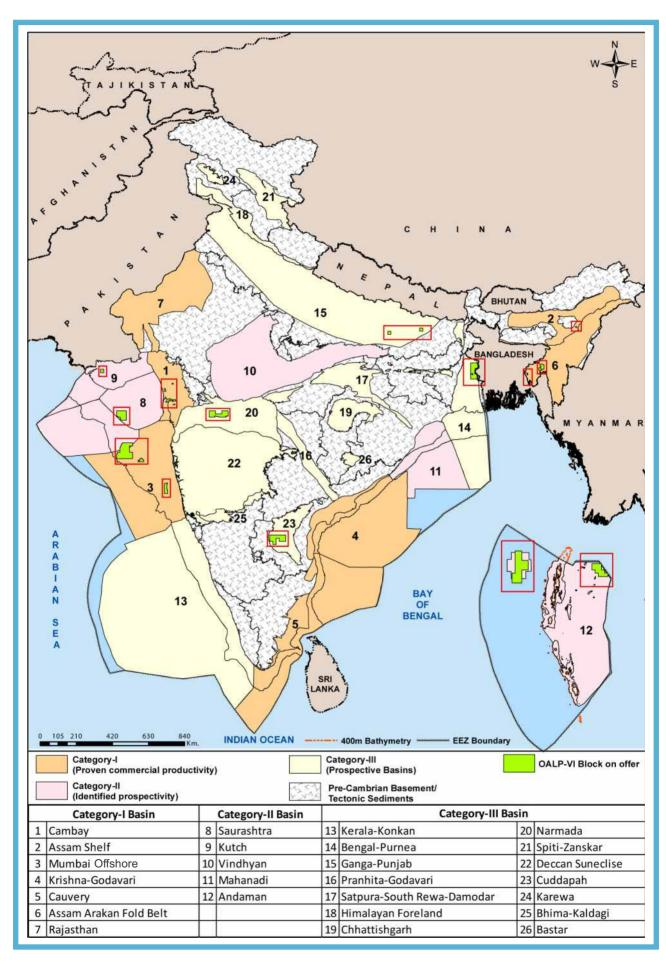
AWARDED OCTOBER OALP Bid Round-I •-----► Sedimentary Basins: 11 ▶ Blocks Awarded: 55 ► Total Block Area: 59,282 sq.km OALP Bid Round-II ► Sedimentary Basins: 7 **Blocks Awarded: 14** ► Total Block Area: 29,233 sq.km JULY OALP Bid Round-III • **Sedimentary Basins: 10 Blocks Awarded: 18** ► Total Block Area: 29,765 sq.km **OALP Bid Round-IV** ► Sedimentary Basins: 3 **Blocks Awarded: 7** ► Total Block Area: 18,510 sq.km **NOVEMBER** OALP Bid Round-V • ► Sedimentary Basins: 8 **Blocks Awarded: 11** ► Total Block Area: 19,789 sq.km

OALP Bid Round-VI Launched on 6th August 2021 Sedimentary Basins: 11 Blocks on Offer: 21

Total Block Area: 35,346 sq.km

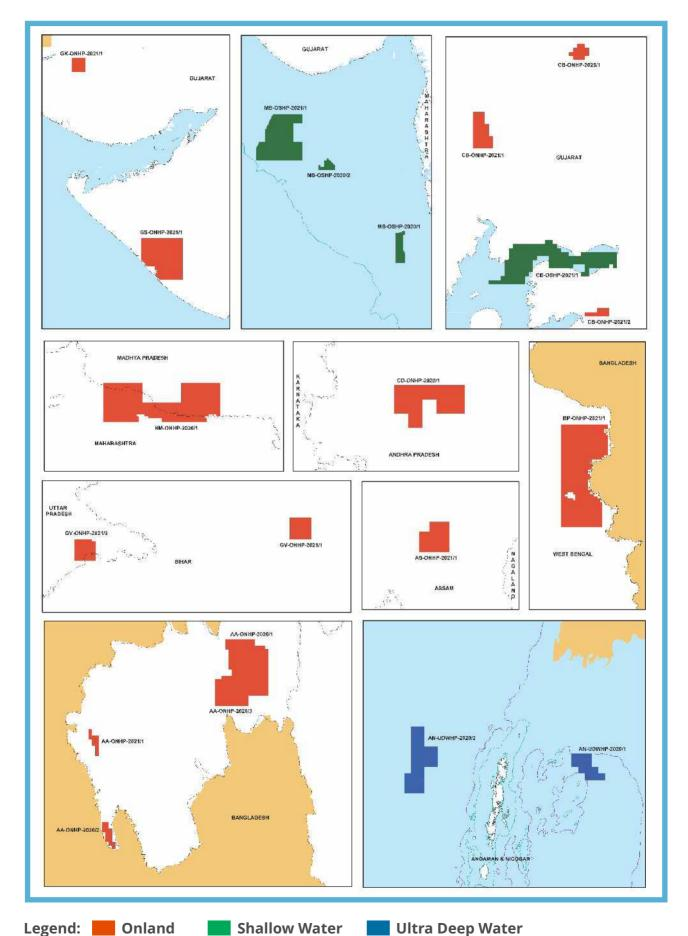
Blocks on offer under Bid Round-VI (Current)





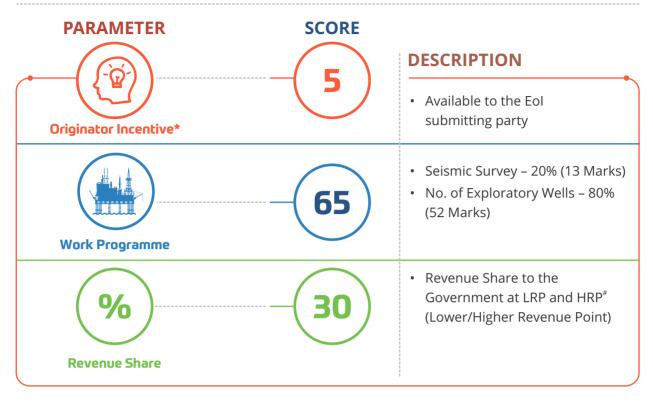
Blocks on offer under Bid Round-VI (Current)





Bid Evaluation Criteria

Blocks in Category I Basins - More Weightage to Work Programme




#Quote at HRP capped at 50%

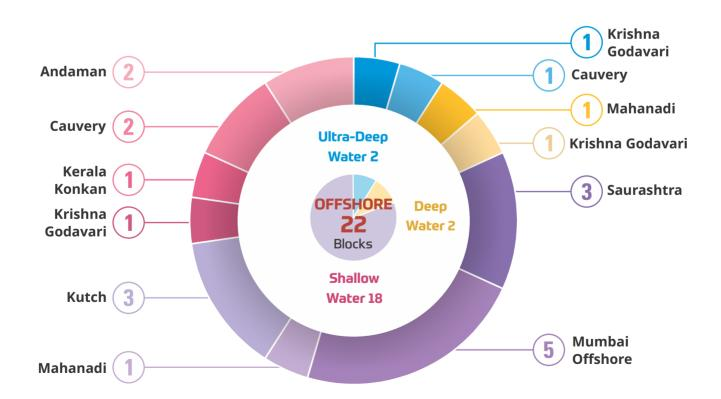
	usive Work Programm	e based Bidding	Revenue Sharing at predetermined rates if annual revenue crosses USD 2.5 billion i.e. "Windfall Gain"			
PARAMETER	Originator Incentive*	Work Programme	Revenue (Net of Royalty & taxes on sales) (in billion USD) in a Financial Year	Gol Share (%)		
SCORE	5	95	Up to 2.5	Nil		
N O	Available to the	Seismic Survey – 20% (19)	>2.5 <=5.00	10%		
DESCRIPTI	Eol submitting party	Marks) No. of Exploratory Wells –	>5.00 <=10.00	30%		
		80% (76 Marks)	>10	50%		

^{*}On first come first serve basis

Basin Wise Distribution of Blocks (Bid Round I-V)







Basin Category Wise Distribution of Blocks (Bid Round I-VI*) at a Glance

Category I

					OALP I-V		OALP-VI	
Basin Category-l	Total Area Inplace (Sq km) (MMTOE)	Inplace	Undiscovered Inplace (MMTOE)	No of Blocks Awarded	Area Awarded (Sq km)	No of Blocks on offer	Area on offer (Sq km)	
Assam Shelf	56,000	6,001	1,868	4.133	16	13,280.01	1	24.64
Assam Arakan Fold Belt	80,825	1,633	178	1,455	10	6,556.29	4	864.79
Cambay	53,500	2,586	1,800	786	17	9,833	4	659.02
Cauvery	2,40,000	1,964	292	1,672	7	11,499.89	6	7
Krishna - Godavari (KG)	2,30,000	9,555	1,977	7,578	8	14,135	_	J
Mumbai Offshore	2,12,000	9,646	4,794	4,852	5	11,598	3	7,566.44
Rajasthan	1,26,000	4,126	938	3,188	14	18,995	_	
Total	9,98,325	35,511	11,847	23,664	77	85,896.19	12	9,114.89

Category II

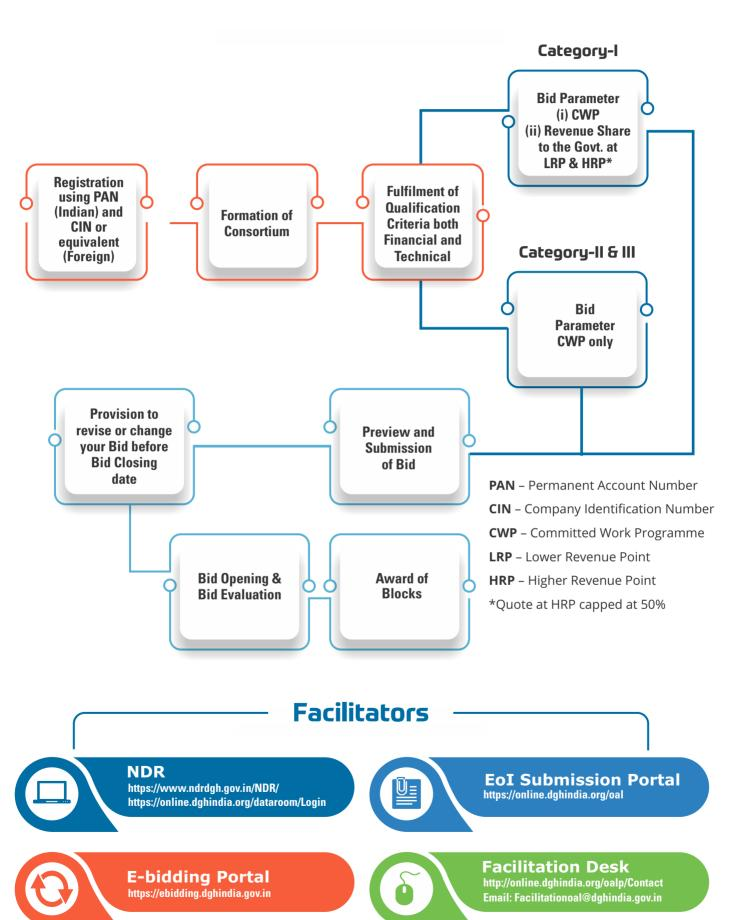
	Total Inplace (MMTOE)	Discovered Inplace (MMTOE)	Undiscovered Inplace (MMTOE)	OALP I-V		OALP-VI	
Total Area (Sq km)				No of Blocks	Area Awarded (Sq km)	No of Blocks on offer	Area on offer (Sq km)
1,94,114	1,325	79	1,246	3	4,722	1	2,483.64
2,25,918	371	2	369	2	9,617	2	13,645.37
99,500	651	77	574	7	18,425	_	_
2,02,888	632	1	631	5	13,260	_	_
58,554	898	71	827	5	9,888	1	313.64
7,80,974	3,877	230	3,647	22	55,911.81	4	16,442.65
	(Sq km) 1,94,114 2,25,918 99,500 2,02,888 58,554	Area (Sq km) (Inplace (MMTOE) 1,94,114 1,325 2,25,918 371 99,500 651 2,02,888 632 58,554 898	Area (Sq km) Inplace (MMTOE) Inplace (MMTOE) 1,94,114 1,325 79 2,25,918 371 2 99,500 651 77 2,02,888 632 1 58,554 898 71	Area (Sq km) Inplace (MMTOE) Inplace (MMTOE) Inplace (MMTOE) 1,94,114 1,325 79 1,246 2,25,918 371 2 369 99,500 651 77 574 2,02,888 632 1 631 58,554 898 71 827	Total Area (Sq km) Total Inplace (MMTOE) Discovered Inplace (MMTOE) Undiscovered Inplace (MMTOE) No of Blocks Awarded 1,94,114 1,325 79 1,246 3 2,25,918 371 2 369 2 99,500 651 77 574 7 2,02,888 632 1 631 5 58,554 898 71 827 5	Total Area (Sq km) Total Inplace (MMTOE) Discovered Inplace (MMTOE) Undiscovered Inplace (MMTOE) No of Blocks Awarded (Sq km) 1,94,114 1,325 79 1,246 3 4,722 2,25,918 371 2 369 2 9,617 99,500 651 77 574 7 18,425 2,02,888 632 1 631 5 13,260 58,554 898 71 827 5 9,888	Total Area (Sq km) Total Inplace (MMTOE) Discovered Inplace (MMTOE) Undiscovered Inplace (MMTOE) No of Blocks Awarded (Sq km) Area Awarded Plocks on offer 1,94,114 1,325 79 1,246 3 4,722 1 2,25,918 371 2 369 2 9,617 2 99,500 651 77 574 7 18,425 — 2,02,888 632 1 631 5 13,260 — 58,554 898 71 827 5 9,888 1

Category III

	Total Area (Sq km)	Total Inplace (MMTOE)			OAL	.P I-V	OALP-VI	
Basin Category-III				Undiscovered Inplace (MMTOE)	No of Blocks Awarded	Area Awarded (Sq km)	No of Blocks on offer	Area on offer (Sq km)
Bengal Purnea	1,21,914	828	0	828	3	8,768	1	2,872.56
Ganga-Punjab	3,04,000	128	0	128	1	1,817	2	610.89
Himalayan Foreland	30,110	44	0	44	1	666	-	-
Kerala Konkan	5,80,000	1,245	0	1,245	1	3,520		
Narmada	95,215	18	0	18		_	1	2,999.15
Cuddapah	40,100	5	0	5	1		1	3,305.89
Total	11,71,339	2,268	0	2,268	6	14,770.83	5	9,788.49

E-Bidding Process



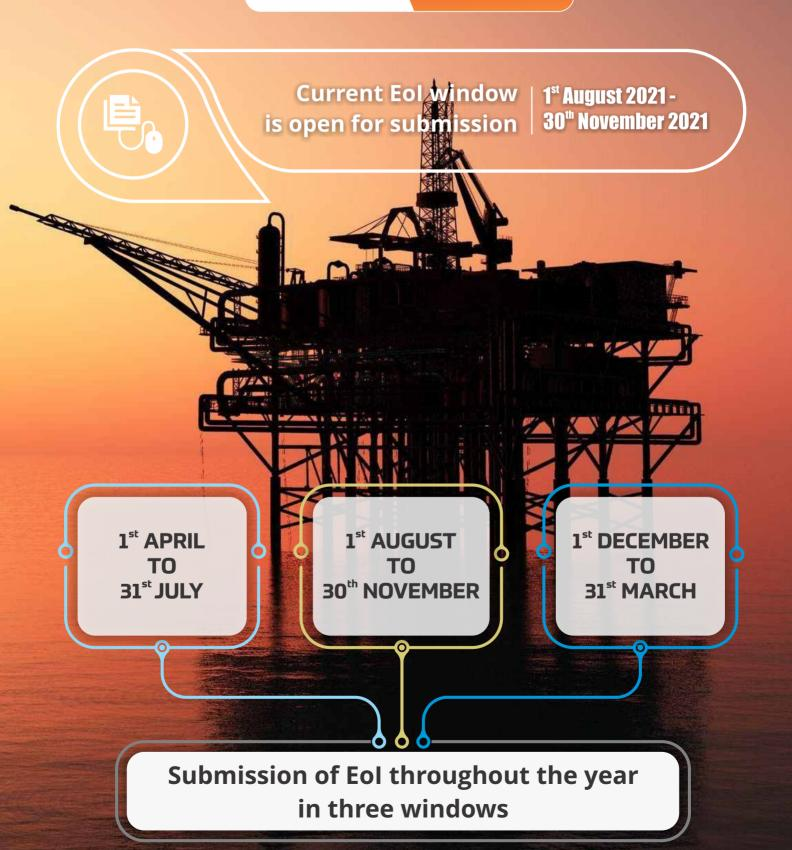


Timelines for Bid Round-VI

Activity Date

Bid Start Date 6th August 2021

Bid Closing Date 6th October 2021







Directorate General of Hydrocarbons

Ministry of Petroleum & Natural Gas (Government of India)















DGH India

www.dghindia.gov.in

http://online.dghindia.org/oalp